June 2023

Feature List



PUTTVIEW

Overview

01	Basic Features (Read)	10	Basic Features (Speed)	20	Customization	32	Games
02	Contour Lines	11	Swing Guide	21	Move Ball	33	Putt Pong
03	Fall Lines	12	Power Control	22	Width, Color, Brightness	34	Shooter
04	Green Percentage	13	Speed Animation	23	Virtual Holes	35	Maze
		14	Speed Corridor	24	Sketch Mode	36	Hole-Out-Challenge
05	Basic Features (Line)					37	Tic-Tac-Toe
06	Ideal Line	15	Practice	25	Analytics and Statistics	38	Splash!
07	Aiming Line	16	Professional Mode	26	Ball Tracking		
08	Setup Lines	17	Practice Drills	27	Profiles	39	Comparison
09	Visual Cues	18	Random Putts	28	Dashboard		
		19	Challenge Zone	29	Analyze		
				30	Shot Pattern		
				31	Putt Info		



Basic Features (read)

Greenreading



Contour Lines

Greenreading • Topography • Breakreading



Advanced

Professional

See the Green in 3D

The Contour Lines visualize all slopes on the green like in a topographic map. The lines connect points of equal elevation and enable you to quickly identify the slopes of the green. The Contour Lines help you to understand the impact of gravity and read breaks better on the course.





Fall Lines

Greenreading • Green slope • Break direction



Advanced

Professional

Gravity's impact on the ball

Like the Contour Lines, the Fall Lines visualize all slopes on the green. The arrows indicate the direction water would flow if poured onto the green.





Green Percentage

Greenreading • Green slope • Break reading



Advanced

Professional

Like a Greens Book

This is another alternative to the contour lines and arrows. The percentage shows you the gradient on the green and helps you to appreciate the different slope percentages better.







Basic Features (line)

Find your preferences



Ideal Line

Visualization • Ball path • Curved line thinker

Basic

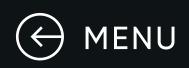
Advanced

Professional

Visualize the ideal path

This feature displays the ideal path of the ball on the green, from any ball position to any hole location and for various starting speeds. By taking away the element of green reading you can focus on matching line and speed on your putt. This helps you develop a more consistent putting stroke.





Aiming Line

Visualization • Aiming • Straight line thinker

Basic

Advanced

Professional

Display the Aiming Line

See how far you have to aim outside the hole in order to make the putt. This helps you to focus on starting your ball on your intendet line. If you get the speed right, the impact of break will take care of the rest. This is perfect for improving your ability to start your ball on line, as well as speed control.





Setup Lines

Visualization • Stance • Putting routine



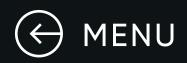
Advanced

Professional

Optimize your setup

The Setup Lines help you to check on your alignment and posture. Adjust and customize the lines to your preferences at the beginning of your practice and use the visuals to check if your alignment and posture stays consistent throughout. Being able to maintain the same starting position, helps you to become more consistent in your stroke as well as to get a steady pre-shot routine.





Visual Cues

Visualization • Personal preferences • Focus control



Professional

Find your preference

Visual Cues allow you to customize, adjust, or turn on and off, certain parts of your visuals. By customizing the Visual Cues, you can find out your prefered way of visualization, know which cue helps you best, and therefore focus on specific areas of your practice. To increase difficulty, you can take away certain visuals stepwise to see how certain skills progress over time.





Basic Features (Speed)

Develop a sense for speed



Swing Guide

Visualization • Pre-shot routine • Consistency

Advanced

Professional

Find your rhythm

A pendulum demonstrates the swing of your club which can also be adjusted to your aggressivness (speed). The animated Swing Guide is perfect for devloping a feeling for rythm and touch. The animated swing is perfect to develop a feeling for the rhythm and power of a putt.





Power Control

Visualization • Aggressivness • Speed Control




Advanced

Professional

Speed matters!


Do you prefer to die the ball in the hole or play a more aggressive line? Adjust the power from deadweight to 3ft past to practice different speeds. Playing the same putt at different speeds is a great way to develop your ability to control the speed.





Speed Animation

Visualization • Speed control • Develop touch



Professional

See how it's done

Picturing the line the ball takes is one thing, getting the speed right is another. Animate the path of the ball on the green in various ways, to develop a better feeling for speed. Engrain the ball speed in your mind to help you match it outside on the course.







Speed Corridor

Visualization • Speed control • Various lines

Advanced

Professional

Find your way

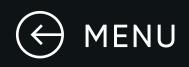
The Speed Corridor provides you an image of all possible putts from deadweight to 3ft past. Use that image to find out what line you feel most comfortable with.





Practice

Make your practice more efficient



Professional Mode

Practice • Create your own • Flexibility



Advanced

Professional

There are no rules.

The professional mode offers casual practice and let's your creativity run free. Create your own sessions or just start putting and have fun.







Practice Drills

Practice • Guided drills • Efficient putting




Advanced

Professional

Your drill instructor

Sometimes it is difficult to know where to start improving, predefined practice drills such as our ladder drill or star putts, help you overcome that hurdle. Repeat the exercises on a frequent basis and track your improvement over time.





Random Putts

Practice • Pressure putts • Distance control

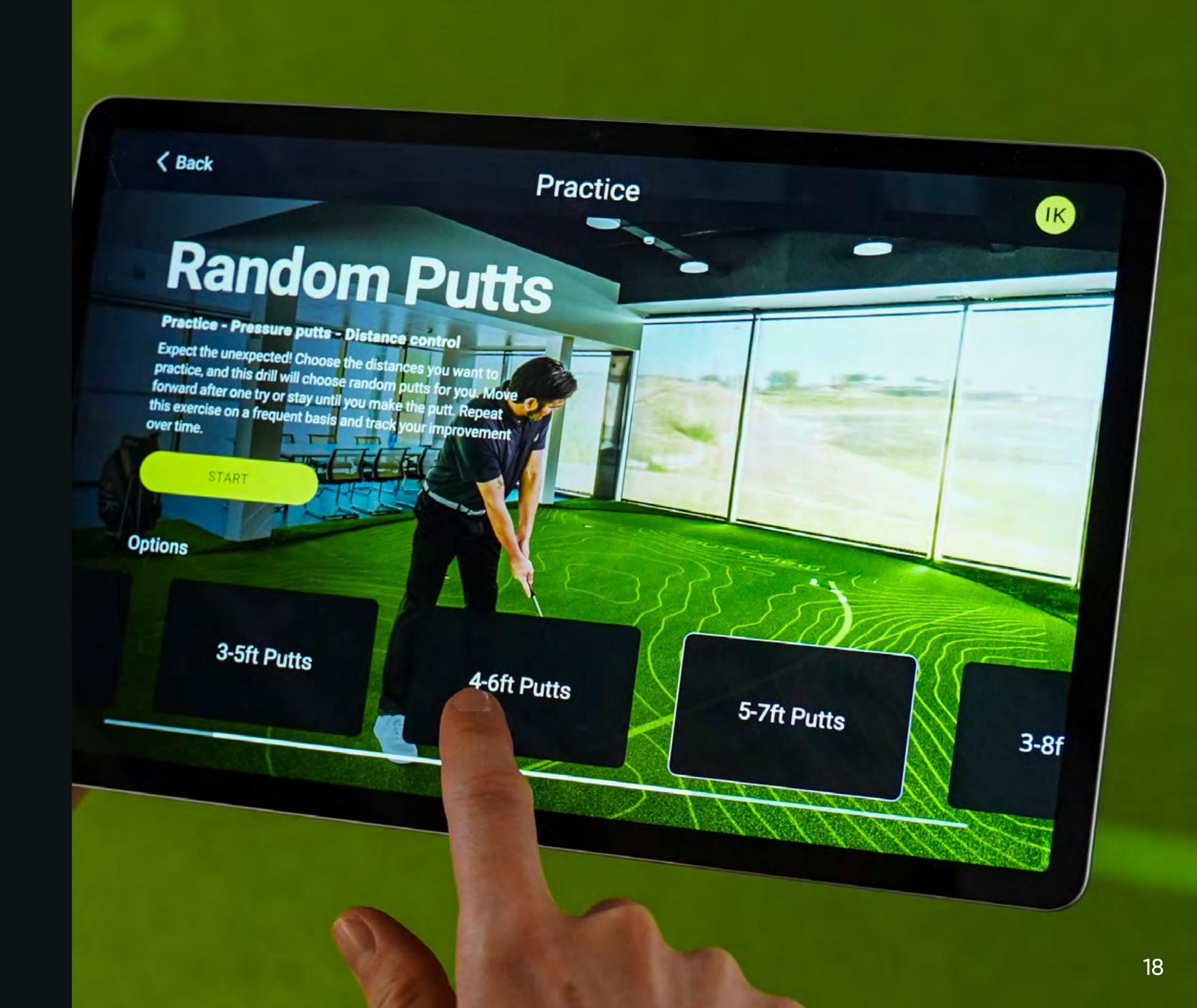


Advanced

Professional

Prepare for the unexpected

Doing exercises helps you develop a routine, but out on the course you have to be ready for various speeds and distances. Use this Practice Mode and PuttView will give you random putts from various distances with only one chance to make it.





Challenge Zone

Practice • Distance control • Variability



Advanced

Professional

How many can you do?

The goal is to play as many consecutive putts as possible in three different modes: random, ascending, and descending putts. All you need to do is to adjust the subsequent putt's distance, making it either shorter or longer than the previous one, or alternatively, aim for the next random target. This challenge will intrinsically practice your speed control.

PREVIEW •



∠ Back

Games



Customization

Tools the way you need them



Move Ball

Customization • Flexibility • Various putts



Advanced

Professional

Create any putting scenario

Move the ball wherever you like on the green by using the drag and drop function on the tablet. Our software calculates the visuals for any position in real-time to give you unlimited flexibility in your practice.







Width, Color, Brightness

Individual Performance • Adjustable • Personalize



Advanced

Professional

Appearance is key

Everyone pictures a putt in a different manner before hitting it. Therefore you can adjust all your lines in PuttView regarding width, color and brightness. Customize the visuals on the green according to your preferences to effectively match the visuals with the picture you have in your mind.





Virtual Holes

Individual performance • More options • Free practice



Advanced

Professional

Holes where you need them

Sometimes, you want to practice putting to the middle of the green or other locations. However, there might not be a real hole. To fully utilize your green you can create Virtual Holes anywhere on the green, and once you are done with your practice, you can simply delete the hole again. Take your practice to the digital age and benefit from a maximum of flexibilty.







Sketch Mode

Individual performance • Creativity and flexibility • Free practice



Professional

Lets get creative

Draw and sketch on the green to create your own templates or drills on the green. Let your creativity run free! With the sketch function you can draw your own excercises directly on the green without any real obstacles and save it them for the next time..





Analytics & statistics

Track your progress over time



Ball Tracking

Feedback & Analysis • Intention vs. outcome • Real-time



Advanced

Professional

Intention vs. reality

Our technology is able to track your played putt, draw the actual path on the green in real-time and save your putting data. Compare your intention to the actual putt, analyze your tendencies and track your performance over time.







Profiles

Feedback & Analysis • Performance tracking • Personal statistics



Advanced

Professional

Track your performance

Create and manage your player or coach account in our tablet application! This is the first step towards true putting data. The user account allows you to closely monitor your progress and adjust your future practice accordingly.





Dashboard

Feedback & Analysis • Overview • Putting statistics



Advanced

Professional

All information at a glance

Improvement needs assessment. The Dashboard gives you an overview of all played putts and your performance over time. Use the stats to find out your weaknesses and grow your game!





Analyze

Feedback & Analysis • Overview • Putting statistics



Analyze, compare, and improve your putting

With the new analyze screen, you can dive deep into your putting stats. With metrics for distance, direction, launch speed, and slope, you can easily identify your strengths and weaknesses. Since all your putt data is saved, you can also reply any putt you ever hit and compare it to the ideal line or any PuttView visual aid.





Shot Pattern

Feedback & Analysis • Analyze your tendencies • Dispersion



Advanced

Professional

The big picture

See the dispersion of your played putts in the shot pattern and check for your most common mistakes. With the Shot Pattern you can see exactly if you tend to play too short, too long, to the left or to the right.

PREVIEW







Putt Info

Feedback & Analysis • Statistics • Data



Advanced

Professional

Learn about your putt

Know all the important aspects of your putt. The Putt Info on your tablet shows you the Capture Speed, Apex Point, True Break, and much more, so you know how each parameter changes throughout slope and distance.





Games

A fun way to improve



Putt Pong

Fun • Multiplayer • Distance Control

Basic

Advanced

Professional

College memories

A thrilling multiplayer party game! Hit the cups of your oponent and compete against each other. No matter if you are a beginner or an avid golfer, this game guarantees a fun time for everyone. But be warned: It is highly addictive!







Shooter

Fun • Speed control • Distance control



Advanced

Professional

The final showdown

Hit as many targets as possible while playing against the clock - Single or Multiplayer with your friends. You will not even notice that you are practicing speed and directional control because you are so focussed on making the next target explode.







Maze

Fun • Time Pressure • Precision

Advanced

Professional

Don't get lost!

Putt through the Maze and stay focused while the while the clock is ticking. Plan your next move well in advance or you have to start all over again. This is a fun way to practice, especially, but not limited, to kids.







Hole-Out-Challenge

Fun • Pressure putts • Performance assessment



Advanced

Professional

Challenge yourself

The Hole-Out-Challenge is about making the putt to the selected Challenge Hole as many times in a row as you can. Unleash your full potential by beating your own high score or challenging your friends.





Tic-Tac-Toe

Fun • Mulitplayer • Distance and speed control



Advanced

Professional

Play your favorite childhood game

We brought this childhood classic onto the green. Simply choose X or O and start playing against your friends. Just like you remember, you need to make a row of three either vertically, horizontally, or diagonally. Enjoy this game with your friends and see who has the best speed and distance control.





Splash!

Fun - Pressure putts - Distance Control



Advanced

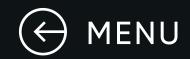
Professional

The stage is yours

Rake up those points! In ,Splash!' it is all about popping as many bubbles as you can with a limited amount of putts. Be smart about which shapes you are trying to hit next, as they just might form a group and all pop at the same time. Which could give you a boost in your quest to get as many points as possible.







Comparison



	Basic	Advanced	Professional
Contour Lines	on / off, lines,	on / off, lines, arrows,	on / off, lines, arrows,
	arrows,	slope percentage,	slope percentage,
	slope percentage	number of lines,	number of lines,
	siope percentage	brightness, width,	brightness, width,
		animation, animation speed	animation, animation speed
Swing Guide		on / off,	on / off,
	-	smoothness	smoothness
Power	value slider	value slider	value slider
Ball Tracking	✓		✓
Sketch Mode	_	on / off, free draw, shapes (rectangle, circle, line), color, brightness, width, save sketches, load sketches, clear all	on / off, free draw, shapes (rectangle, circle, line), color, brightness, width, save sketches, load sketches, clear all
Drills	Ladder: 3x Star: 2x Straight: 2x Visual Cues: 2x Rolling Balls: 3x	Ladder: 3x Star: 2x Straight: 2x Visual Cues: 2x Rolling Balls: 3x	Ladder: 3x Star: 2x Straight: 2x Visual Cues: 2x Rolling Balls: 3x

	Basic	Advanced	Professional
Random Putts	6 different lengths	6 different lengths	6 different lengths
Games	Plainshooter, Actionshooter, Putt Pong, Tic-Tac-Toe, Splash!	Plainshooter, Actionshooter, Putt Pong, Tic-Tac-Toe, Splash!	Plainshooter, Actionshooter, Putt Pong, Tic-Tac-Toe Splash! Maze
Hole-Out-Challenge	✓	✓	✓
Challenge Zone	✓	✓	✓
Profiles	1 account (Player only)	multiple accounts (player & coach)	multiple accounts (player & coach)
Putting Statistics	Shot Pattern, Dashboard, sessions (one player only), total putts, putts holed, putts per session, distance putted, distance holed	Shot Pattern, Dashboard, all players sessions (unlimited players), total putts, putts holed, putts per session, distance putted, distance holed	Shot Pattern, Dashboard, all players sessions (unlimited players), total putts, putts holed, putts per session, distance putted, distance holed



PUTTVIEU UPGRADE YOUR GAME

www.puttview.com